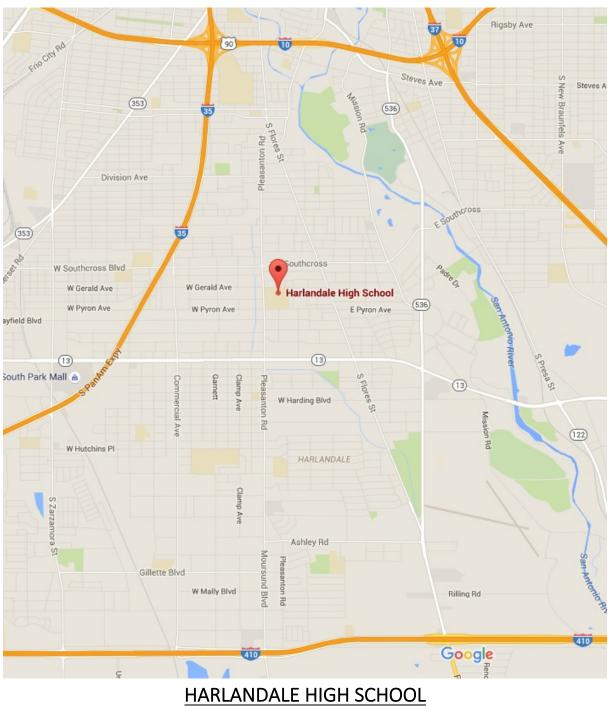




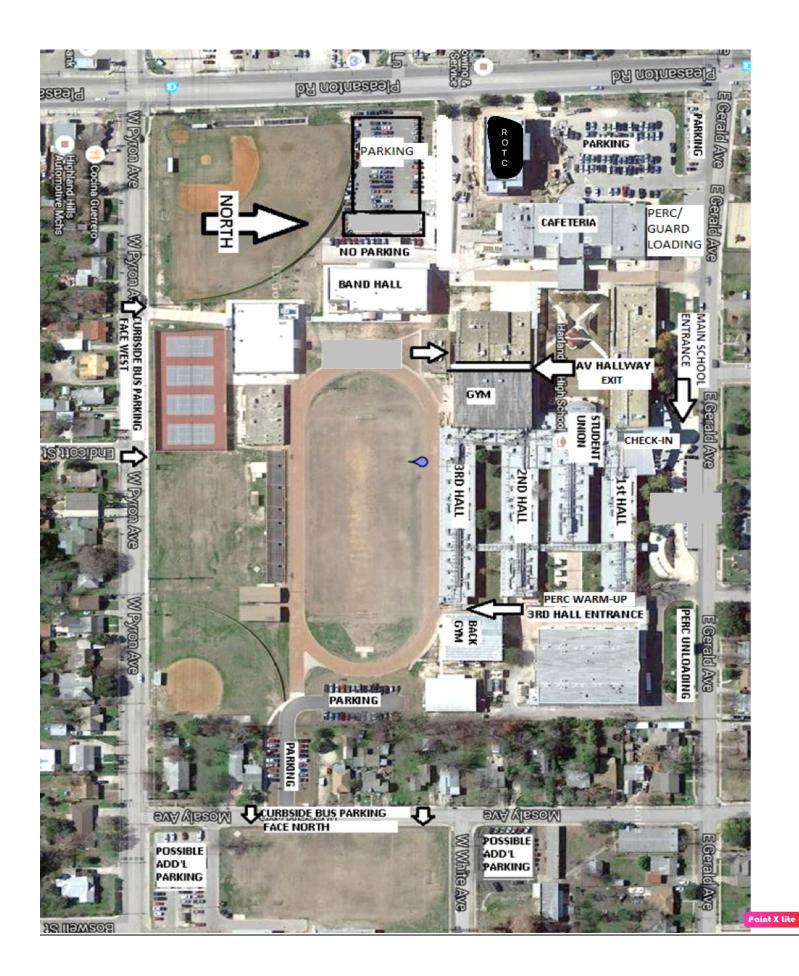
# TEXAS EDUCATIONAL COLORGUARD ASSOCIATION February 1, 2020 HARLANDALE HIGH SCHOOL 114 E Gerald, San Antonio, Texas 78214

Hosted by the Harlandale High School Band

# AREA MAP



<u>114 E. GERALD</u> San Antonio, Texas 78214



### PERCUSSION INSTRUCTIONS

- 1. UNLOADING WILL TAKE PLACE ON THE NORTHEAST CORNER OF THE SCHOOL. STUDENTS CAN BE UNLOADED ALONG GERALD AVE. IN FRONT OF THE SCHOOL.
- 1. REGISTER NEAR THE 3<sup>RD</sup> HALL ENTRANCE. THE STUDENT UNION AND 1<sup>ST</sup> HALL WILL SERVE AS A HOLDING AREA FOR STUDENTS.
- 2. ONCE YOUR BUS IS UNLOADED IT MUST BE MOVED TO PARK CURBSIDE ALONG PYRON OR MOSALY AVE. BUSES WILL NOT BE ALLOWED IN THE PARKING LOTS.
- 3. ONCE YOUR TRUCK IS UNLOADED, IT MUST MOVE TO THE SOUTHWEST PARKING LOT IN FRONT OF THE BANDHALL OR PARK ALONG PYRON.
- 4. EMPTY VEHICLES MUST MOVE IMMEDIATELY. BUSES WILL NOT BE ALLOWED IN THE PARKING LOTS.
- 5. PERCUSSION WILL FOLLOW 3<sup>RD</sup> HALL INTO THE SCHOOL AND HOLD IN 3<sup>RD</sup> HALL AS NEEDED PRIOR TO THE PERFORMANCE. NO PLAYING WHATSOEVER ONCE YOU ARE INSIDE THE SCHOOL, UNLESS YOU ARE IN THE GYM PERFORMING. WE WILL BE USING A VERTICAL CENTERLINE, AND YOU WILL BE ENTERING FROM THE RIGHT OF THE AUDIENCE AS YOU ARE FACING THEM.
- 6. PERCUSSION GROUPS WILL BE DIRECTED THROUGH THE AV HALLWAY EXIT AFTER THEIR PERFORMANCE.
- 7. UPON EXITING YOU WILL BE DIRECTED TO THE SOUTHWEST CORNER PARKING LOT IN FRONT OF THE BANDHALL TO LOAD EQUIPMENT. YOU MUST LOAD IMMEDIATELY.

## **INSTRUCTIONS FOR GUARDS WHO PERFORM IN THE AFTERNOON BLOCK**

- 1. STUDENTS MUST BE UNLOADED ALONG GERALD AVE. IN FRONT OF THE MAIN SCHOOL ENTRANCE.
- 2. REGISTRATION WILL BE IN THE MAIN SCHOOL ENTRANCE. 1<sup>ST</sup> HALL AND THE CAFETERIA WILL SERVE AS A HOLDING AREA FOR STUDENTS AND THEIR EQUIPMENT.
- FLOORS/Props CAN BE UNLOADED in the front of the school and taken through first hall to the middle door allowing access to 2<sup>nd</sup> and 3<sup>rd</sup> hall, OR IN THE PERCUSSION UNLOADING AREA IF THERE IS SPACE.
  FLOORS/Props will be STORED IN THE 2<sup>ND</sup> and in 3<sup>rd</sup> hall only.
- 4. EMPTY VEHICLES MUST MOVE IMMEDIATELY. BUSES WILL NOT BE ALLOWED IN THE PARKING LOTS.
- 5. ONCE YOUR BUS IS UNLOADED IT MUST BE MOVED TO PARK CURBSIDE ALONG PYRON OR MOSALY AVE. BUSES WILL NOT BE ALLOWED IN THE PARKING LOTS.
- 6. GUARD WILL ENTER THROUGH THE 3<sup>RD</sup> HALL AND EXIT TO THE AV HALLWAY.
- 7. WE WILL BE USING A VERTICAL CENTERLINE, AND YOU WILL BE ENTERING FROM THE RIGHT OF THE AUDIENCE AS YOU ARE FACING THEM.
- 8. UPON EXITING YOU WILL BE DIRECTED TO THE FRONT OF THE SCHOOL LOADING AREA TO LOAD PROPS/FLOOR, YOU MUST LOAD IMMEDIATELY.

#### CHECK-IN

#### PERCUSSION CHECKIN

#### CHECK-IN FOR PERCUSSION WILL BE HELD AT THE PERC. UNLOADING ENTRANCE GATE

#### **GUARDS**

The check in table will be located in the MAIN SCHOOL ENTRANCE. Performing members and crew members will need to check in at the check-in table prior to warm up. **"10 EXTRA FLOOR CREW ADMISSION WRIST BANDS WILL BE GIVEN IN PACKET ONLY".** As instructed by TECA Official all Directors should have their floor access pass. Additional wristbands may be purchased at the check in table at the cost of \$5 per student. Performers must show the Check-in Representative that their equipment is correctly padded and taped. Maps of the school and performance times will be available.

#### **CAFETERIA AND OTHER AREAS**

An area will be set up for each scholastic organization to hold their personal items (Cafeteria). Props and larger equipment may be stored in the 2<sup>ND</sup> AND 3<sup>RD</sup> HALL. Floors will need to be stored in the 2<sup>ND AND</sup> 3RD HALL. NOTHING CAN BE STORED IN THE 3<sup>RD</sup> HALLWAY DURING THE PERCUSSION PERFORMANCE BLOCK. Floors that need to be stored during the percussion block can be placed in the 2<sup>ND</sup> HALL.

Concessions will be available to everyone outside the HS Gym (IN FRONT OF OUR 2<sup>nd</sup> HALL). *NO Outside food or drink will not be allowed inside the school or in Performance areas.* 

The cafeteria and hallways are traffic areas only. Students and Staff will not spin, toss or maneuver equipment inside any of the buildings at any time other than in designated areas. THIS RULE WILL BE STRICTLY ENFORCED.

If you need any extra equipment warm up, you may find a suitable area outside.

#### WARM-UP AREAS AND OTHER PERFORMANCE NOTES

#### PERCUSSION

There is no specifically designated warm-up area for percussion. There is a small area available between 1<sup>st</sup> and 2<sup>nd</sup> hall that is on a first come, first served basis.

#### **GUARD**

Body warm up will be Held in the Large ROTC Meeting room. Students may stretch or do a run through. No equipment will be utilized during this segment of the official warm up time. After body warm up, your guard will be led to the HHS Large Band hall and be placed in holding until their equipment warm up time starts. A sound system will be made available to you in both body and equipment warm up areas if you need one.

After your equipment warm up, your guard will be led to the performance area entrance. You will be placed in holding near the Totem Pole until your official set up and performance time starts.

#### WE WILL BE UTILIZING A VERTICAL CENTER LINE FLOW FOR THE PERFORMANCE AREA.

#### **CAPTAINS ONLY RETREAT**

Will follow the last performing group as scheduled. As always, there will be a critique session hosted by the adjudicators and TECA for you to attend. Thank you for listening to your comments before entering critique. If you have a problem with any of your judge's comments, you will need to fill out the WGI Color Guard Instructors Form from you WGI Color Guard and Adjudication Manual and Rule Book.

#### Post-Performance

After you exit the performance area, staff members will need to make sure that all of their equipment is put away, and put away in back in your trailers or in your designated holding areas.

Captains will need to meet in the HHS Large Band Hall after the last performing group of the evening. Retreat will follow the last performing group. (Instructors may need to help with the line-up of their students)

A critique session hosted by the adjudicators and TECA will be available for those who are pre-registered. You will need to have heard your tapes before entering. Comments and score sheets will be sent electronically through Competition Suite.

If you have a problem with one of your tapes, you will need to fill out the **WGI Color Guard Instructors Evaluation** Form on page 17 of your 2015 WGI Color Guard and Adjudication Manual and Rule Book.

#### Admission (Spectators) Adults - \$8.00 Students - \$5.00

Cash & Credit Cards are accepted for ADMISSON Concessions Concessions will be available throughout the day. Outside food or drink will not be allowed inside the school. CASH ONLY

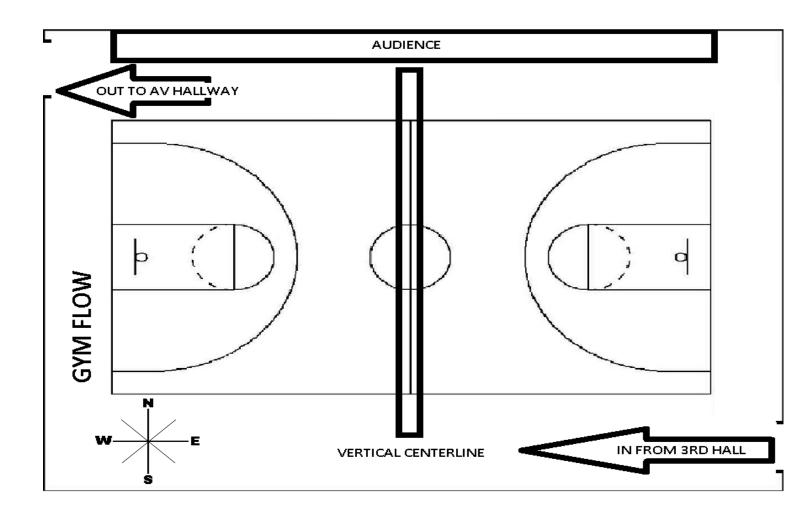
Souvenirs and Other Stuff Souvenirs will be available as well, so bring your extra \$\$\$!!! Shout outs will also be available for purchase during the competition.

#### Online help and Information TECA website at http://www.go.teca.org



Show Host Contact:

Ray Ramirez Director of Guards rramirez\_201403@yahoo.com Cell 210-667-5121





# TECA CONCESSION PRICE LIST \$8 Adults \$5 Students

DRINKS \$1.00 soda, water, coffee, Ice tea

POWERADE \$2.00

BREAKFAST TACOS \$2.00 Bacon & Egg/ Potato & Egg/ Bean & Cheese

Chic-fil-a Sandwich W/chips, drink \$8.00

Pizza \$2.00

**NACHOS \$2.00** 

FRITO PIE \$2.00 with chili and cheese

**COOKIES \$1.00** 

CANDY \$1.00

**PICKLES \$1.00** 

Cucumbers w/Lucas \$2.00

Popcorn \$2.00

